






#### SS3L45 SCHOTTKY RECTIFIER



#### **Features**

- For surface mounted application
- Metal to sillicon rectifier, majority carrier conduction
- Low forward voltage drop
- Easy pick and place
- High surge current capability
- This is a Pb Free Device
- All SMC parts are traceable to the wafer lot
- Additional testing can be offered upon request

## **Circuit Diagram**



#### **Mechanical Data**

- Case: Molded plastic
- High temperature soldering: 260 ℃/10 seconds
  - at terminals
- Polarity: Indicated by cathode band
- Weight: 0.064 grams

## Maximum Ratings and Electrical Characteristics @TA=25°C unless otherwise specified

Parameter	Symbol	SS3L45	Units
Marking Code		3L45	
Maximum Repetitive Peak Reverse Voltage Maximum DC Blocking Voltage	V <sub>RRM</sub> V <sub>DC</sub>	45	V
Maximum RMS Voltage	V <sub>RMS</sub>	31	V
Maximum Average Forward Rectified Current	I <sub>F(AV)</sub>	3.0	Α
Peak Forward Surge Current 8.3ms Single Half Sine-wave Superimposed on Rated Load (JEDEC Method)	I <sub>FSM</sub>	80	А
Maximum Instantaneous Forward Voltage* @ I <sub>F</sub> = 3.0A	V <sub>F</sub>	0.45	V
Maximum DC Reverse Current* @T <sub>A</sub> = 25°C At Rated DC Blocking Voltage* @T <sub>A</sub> = 100°C	I <sub>R</sub>	0.2 100	mA
Typical Thermal Resistance	Rejl Reja	17 55	°C/W
Operating Temperature Range	TJ	-55 to +125	°C
Storage Temperature Range	T <sub>STG</sub>	-55 to +150	°C

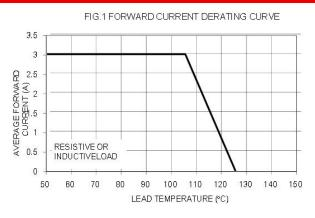
 $<sup>^*</sup>$  Pulse width < 300  $\mu$ s, duty cycle < 2%

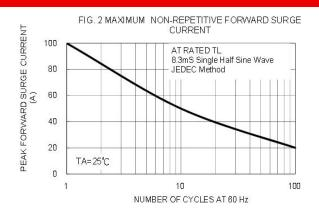


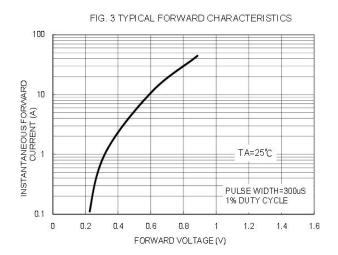


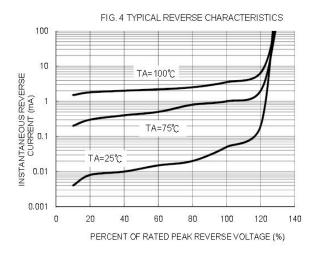


# **Ratings and Characteristics Curves**

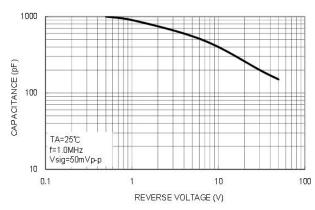












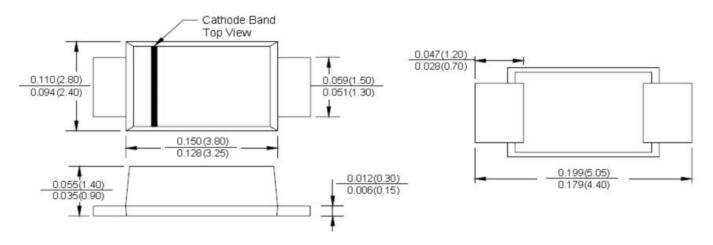
- China Germany Korea Singapore United States
  - http://www.smc-diodes.com sales@ smc-diodes.com •







### **Mechanical Dimensions SMAF(Millimeters/Inches)**

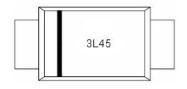


# **Ordering Information**

Device	Package	Shipping
SS3L45	SMAF (Pb-Free)	3000pcs / reel

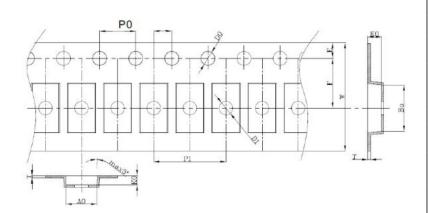
For information on tape and reel specifications, including part orientation and tape sizes, please refer to our tape and reel packaging specification.

# **Marking Diagram**



3L45 = Marking Code

# **Carrier Tape Specification SMAF**



SYMBOL	Millimeters		
STWIBUL	Min.	Max.	
A0	2.83	3.03	
B0	2.23	5.43	
K0	1.23	1.43	
P0	3.90	4.10	
P1	3.90	4.10	
P2	1.90	2.10	
T	0.17	0.23	
E	1.63	1.83	
F	5.45	5.65	
D0	1.50	1.60	
D1	1.45	1.55	
W	11.70	12.30	

- China Germany Korea Singapore United States
  - http://www.smc-diodes.com sales@ smc-diodes.com •







#### DISCLAIMER:

- 1- The information given herein, including the specifications and dimensions, is subject to change without prior notice to improve product characteristics. Before ordering, purchasers are advised to contact the SMC Sangdest Microelectronics (Nanjing) Co., Ltd sales department for the latest version of the datasheet(s).
- 2- In cases where extremely high reliability is required (such as use in nuclear power control, aerospace and aviation, traffic equipment, medical equipment, and safety equipment), safety should be ensured by using semiconductor devices that feature assured safety or by means of users' fail-safe precautions or other arrangement.
- 3- In no event shall SMC Sangdest Microelectronics (Nanjing) Co., Ltd be liable for any damages that may result from an accident or any other cause during operation of the user's units according to the datasheet(s). SMC Sangdest Microelectronics (Nanjing) Co., Ltd assumes no responsibility for any intellectual property claims or any other problems that may result from applications of information, products or circuits described in the datasheets.
- 4- In no event shall SMC Sangdest Microelectronics (Nanjing) Co., Ltd be liable for any failure in a semiconductor device or any secondary damage resulting from use at a value exceeding the absolute maximum rating.
- 5- No license is granted by the datasheet(s) under any patents or other rights of any third party or SMC Sangdest Microelectronics (Nanjing) Co., Ltd.
- 6- The datasheet(s) may not be reproduced or duplicated, in any form, in whole or part, without the expressed written permission of SMC Sangdest Microelectronics (Nanjing) Co., Ltd.
- 7- The products (technologies) described in the datasheet(s) are not to be provided to any party whose purpose in their application will hinder maintenance of international peace and safety nor are they to be applied to that purpose by their direct purchasers or any third party. When exporting these products (technologies), the necessary procedures are to be taken in accordance with related laws and regulations..